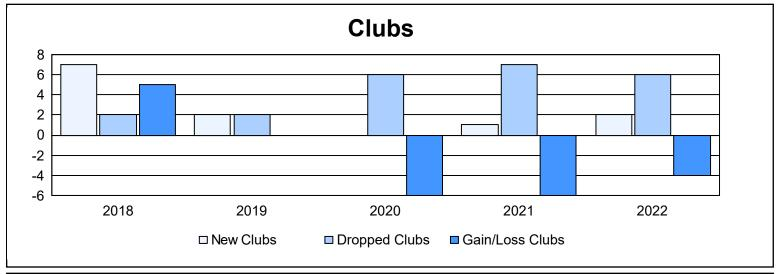
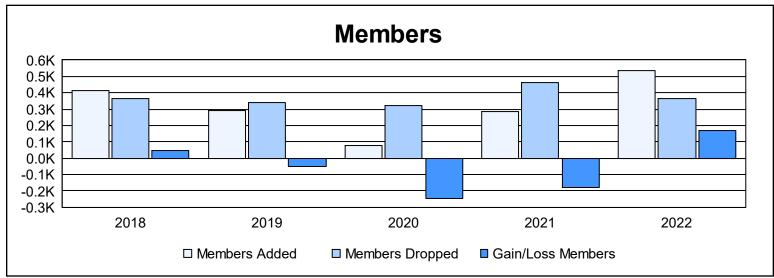
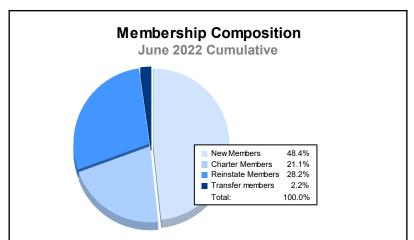
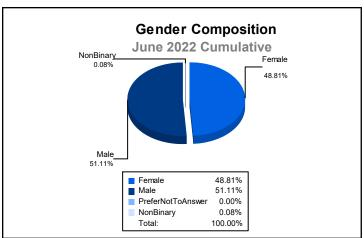
District 413 As of June 2022 Cumulative

Year	New Clubs	Dropped Clubs	Gain/ Loss Clubs	New Members	Charter Members	Reinstate Members	Transfer Members	Total Member Added	Total Members Dropped	Gain/ Loss Members
2017-2018	7	2	5	229	156	23	3	411	367	44
2018-2019	2	2	0	193	50	42	6	291	340	-49
2019-2020	0	6	-6	52	7	9	8	76	320	-244
2020-2021	1	7	-6	115	77	81	11	284	460	-176
2021-2022	2	6	-4	259	113	151	12	535	364	171
Average	2	5	-2	170	81	61	8	319	370	-51









MBR0065 Page 2 of 2 4/10/2023 8:12:41AM